

## How to become an affiliate member and use the site to make an income.

1. Become a full member.
2. When you join you will receive this page. Click on Affiliate sign up at the bottom of the page



### You are now a life member of Dr Gerald Lewis MD

[ACCESS FREE PRODUCTS](#)

Thank you for applying for life membership of this website, I do hope you find it useful, and if there are any comments, additions or any further information or diseases which you feel should be on the site, I would be very happy to consider this if you'd like to write to me at [geraldlewis@zoho.com](mailto:geraldlewis@zoho.com).

In the next while I'm hoping to improve the information available on the site including videos, more references etc. and keeping the information as up-to-date as I possibly can.

#### Sign up as an affiliate and get 50% from a new signup fee

Already an affiliate? You can [LOGIN HERE](#)

**Affiliate status** – because I feel this information is important to distribute as far as possible, I have created an affiliate program.

This means that **if you refer somebody to the website and they become a life member, of their \$50 joining fee, \$25 will go to you.**

There is no limit to the number of people you can refer.

I would be very happy to receive feedback on how you feel about the site and any suggestions you might have.

[AFFILIATE SIGNUP](#)



Visit Dr Gerald's Integrative Medicine Blog

[GO](#)

Search...

#### Medical Conditions

[Alzheimer's disease](#)

[Angina](#)

[Arthritis](#)

[Asthma](#)

[Athletes](#)

[Atrial Fibrillation](#)

[Autonomic nerve dysfunction](#)

[Blog](#)

[Cancer](#)

[Cancer – coping with chemo](#)

[Cancer – specific types](#)

[Cluster headache](#)

[Celiac Disease](#)

[Complementary & Alternative medicines](#)

[Cramp, Jumpy Legs](#)

[Crohn's Disease](#)

This will take you to the sign up form – click “sign up now” (arrow)

The image shows the "Dr Gerald Lewis MD AFFILIATES" sign-up page. At the top, there's a header with the site name and a language dropdown set to "English". Navigation links include "Affiliate Home", "Manage Account", and "Signup Now". The main content area is divided into two columns. The left column contains introductory text about the affiliate program, including "Welcome To Our Affiliate Program!", "How Does It Work?", and "Real-Time Statistics and Reporting!". The right column features an "Affiliate Login" form with fields for "Username" (pre-filled with "geraldlewis") and "Password", a "Login" button, and a prominent red "Signup Now" button. Below the login form is a "Program Details" table. A large red arrow points to the "Signup Now" button.

Program Details	
Commission Type	Pay-Per-Sale 50% for each sale you deliver.
Payout Requirements	\$24.00 USD - Minimum balance required for payout.
Payout Duration	Payments are made once per month, for the previous month.

3. Fill in all the fields on the Welcome Affiliate page. Note you will need a Paypal account and put this in – without it you cannot be paid.

Dr Gerald Lewis MD  
AFFILIATES

English ▾

[Affiliate Home](#) [Manage Account](#) [Signup Now](#)

### Welcome Affiliate!

Join our affiliate program and start earning money for every sale you send our way! Simply create your account, place your linking code into your website and watch your account balance grow as your visitors become our customers.

#### Create Your Account

Username \*

Password \*

Password Again \*

#### Standard Information

Email Address \*

Company Name

Website Address

#### Personal Information

First Name \*

Last Name \*

Street Address \*

Additional Address

City \*

State or Province \*

Phone Number \*

Then click “create my account” at the bottom of the page.

You will then get to this page, and an email will be sent to you, reminding you of your name and password.

Dr Gerald Lewis MD  
AFFILIATES

English ▾

[Affiliate Home](#) [Manage Account](#) [Signup Now](#)

### Welcome Affiliate!

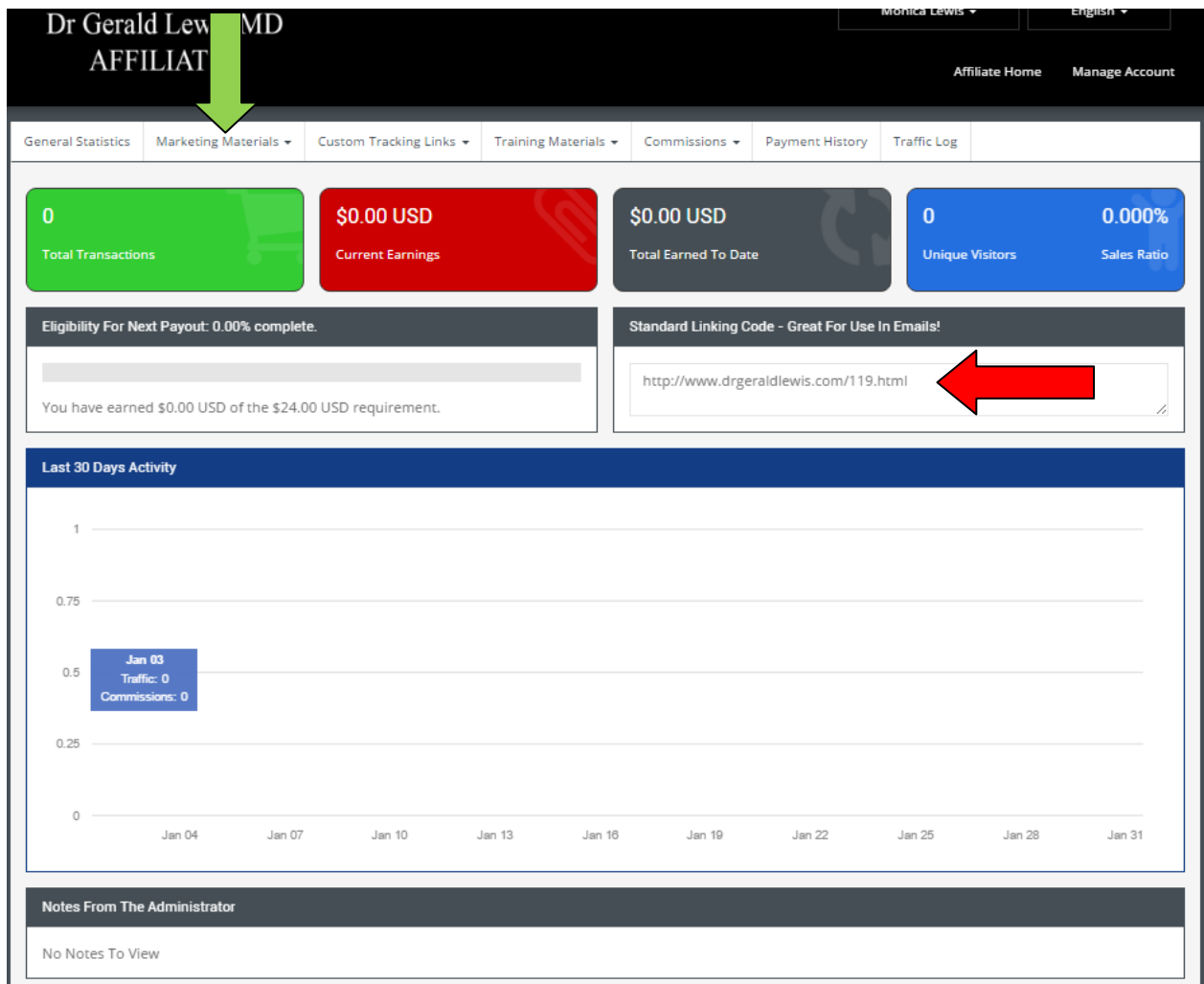
#### Your Account Has Been Created

We have sent an email to you with your Username and Password.  
You should keep this in a safe place for future reference.

[Login To Your Account](#)

Click “log into your account’ (arrow)

The “Affiliate page” then comes up



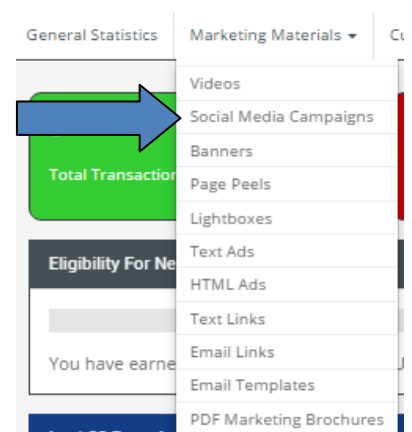
This contains a huge amount of information – don't panic you don't need to use ahrdly any until you want to.

- Note your "standard linking code" (red arrow).
- Use this to send people to the site – but it also contains your unuque information (on this example <http://www.drgeraldlewis.com/119.html> the /119/html is Monica's unique code.
- So if she sends an email to someone and says "take a look at this" <http://www.drgeraldlewis.com/119.html> - then they will be sent to the website, and if they join as a full member, then Monica will have the commission placed directly into her Paypal account automatically.
- Every month she will receive payment for the people she has sent and who join the site as full members.

You can also do the same with facebook, twitter, linked in etc – just paste the URL. But in addition there are linked posters you can use on social media.

First click 'marketing materials' (green arrow above) then "Social media campaigns" (blue arrow) .

This will open up a number of posters (see next page) which you can post on social media (facebook etc) to stimulate interest, and when people click on this they are sent to the website with you're your linking code attached.




The first poster is “get a second opinion”

You can write a message (red arrow), then click Tweet or Fshare – at the bottom of the page to insert it into your twitter or facebook page. Its as simple as that.

**Social Media Campaigns**


Marketing Group: All Products

Campaign Name: General introduction to the website

Facebook Message: **Get a second opinion** 



Facebook Link: <http://www.drgeraldlewis.com/119.html>

Facebook Picture:




Twitter Message:

Get a second opinion <http://www.drgeraldlewis.com/119.html>

  Share

We have a number of posters for some diseases, any suggestions on further posters or comments on the current ones please let me know ([geraldlewis@zoho.com](mailto:geraldlewis@zoho.com)).

These are the current ones:



## How to get to the affiliate site once you have joined:

1. Click Affiliate sign up/login at the top of the home page:



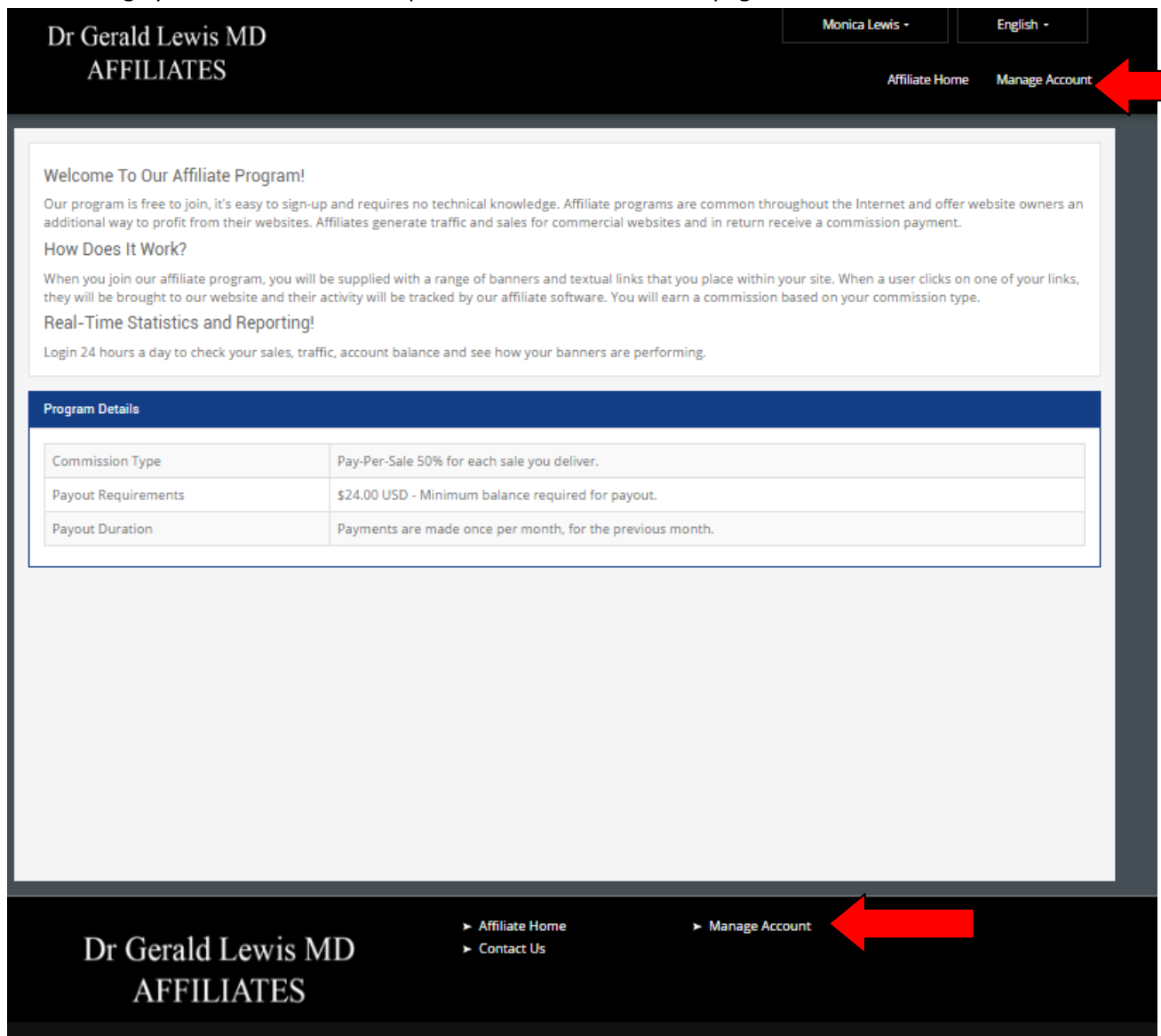
### Online Medical Advice from Dr. Gerald Lewis MD

To understand the purpose of this website, watch this 5-minute video

Visit Dr. Gerald's Integrative  
Medicine Blog

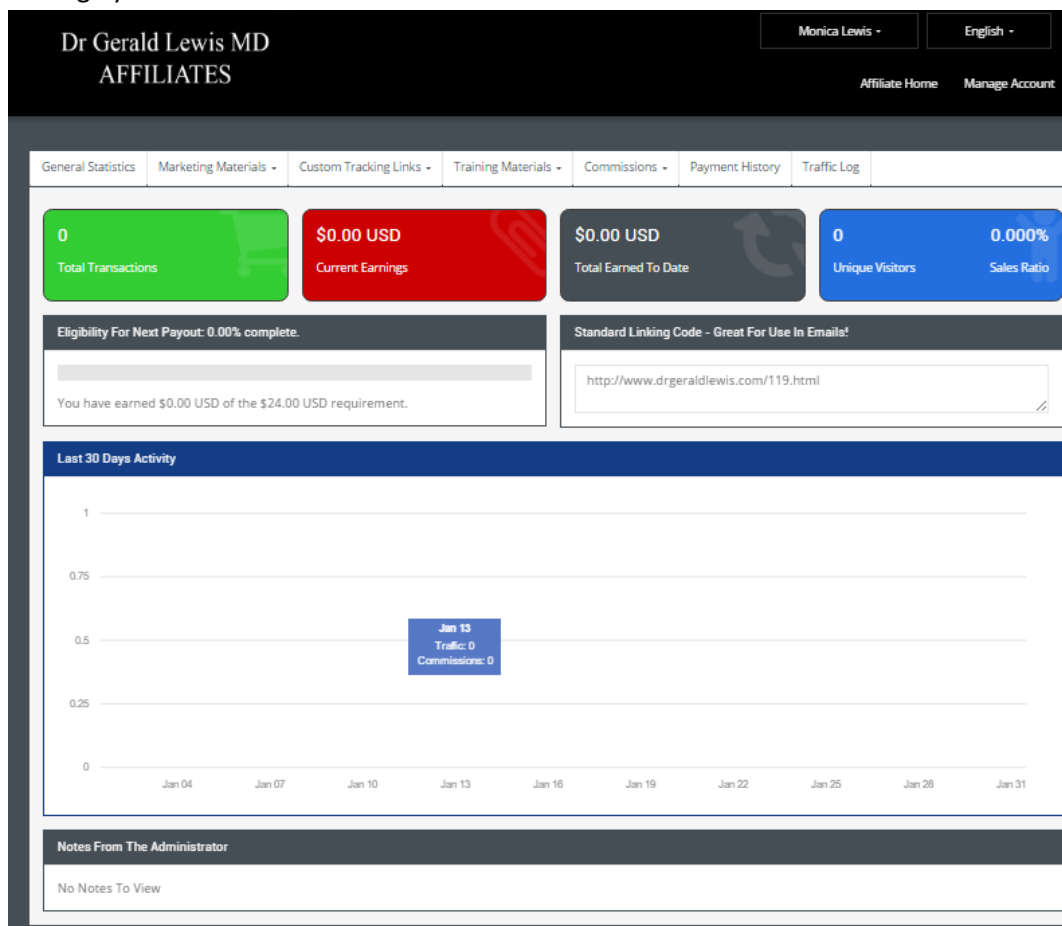
GO

2. Click Manage your account – at the top or bottom of the welcome page





### 3. Manage your account as above



### How to use this Affiliate programme:

- Join the site as a full member
- Become an affiliate
- Put your 'standard code link' in any email or other media which sends them to the site and has your information attached.
- If they become a full member, US\$25 will be put into your Paypal account (monthly)
- You will receive an email telling you who has joined, with their email address. If you wish you can email them and ask them how they found the site, if they have any questions, note that Dr Gerald recommends specific supplements and do they have any questions.
- If you have any questions, note any problems or have suggestions, please let me know at [geraldlewis@zoho.com](mailto:geraldlewis@zoho.com)

Regards  
Gerald L Lewis